

HDP-75 Series 75 Watt Embedded Power Supply

Features

- No load power consumption < 0.5W
- Universal AC input range
- Miniature size, high power density, high • efficiency, long life and high reliability
- Withstand 300VA surge input for 5 sec.
- Output protections: OLP/OVP/SCP
- All using 105°C long life electrolytic capacitors 3 year warrant ٠
- Operating altitude up to 5000M •
- · Wide operating ambient temperature (-25°C ~ 70°C) 100% @ 50°C, 70% @ 70°C
- 100% full load burn-in test
- Easy assembling from top side •
- · PCB soldering side with conformal coating
- Suitable for critical applications

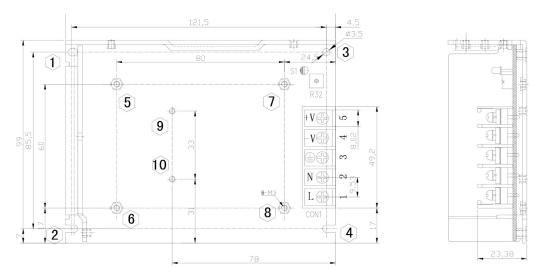


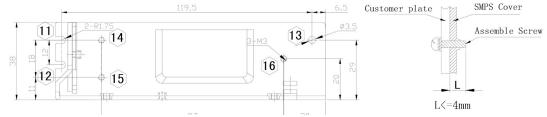
Specifications		HDP-75-5	HDP-75-12	HDP-75-15	HDP-75-24	HDP-75-48	
OUTPUT	DC Output		5V	12V	15V	24V	48V
	Rated Current		12A	6A	5A	3.2A	1.62A
	Current Range (NOTE 1)		0~12A	0 ~ 6A	0 ~ 5A	0~3.2A	0~1.62A
	Ripple and Noise (NOTE 2)	-25°C ~ 70°C	< 80mV	< 120mV	< 150mV	< 200mV	< 200mV
	Voltage ADJ. Range		$-5\% \sim +10\%$ of rated output voltage				
	Voltage Accuracy		±3.0%	±3.0%	±3.0%	±3.0%	±3.0%
	Line Regulation		±0.5%	±0.5%	0.5%	±0.5%	±0.5%
	Load Regulation		±2.0%	±2.0%	±2.0%	±2.0%	±2.0%
	Set-up Time		< 2.0S (115Vac input, Full load); < 1.5S (230Vac input, Full load)				
	Hold-up Time		> 20mS (115Vac input, Full load); > 50mS (230Vac input, Full load);				
	Temperature Coefficient		±0.03%/°C				
	Overshoot and Undershoot		< 5.0%				
INPUT	Voltage Range		90Vac ~ 264Vac, 127 ~ 370Vdc				
	Frequency Range		47Hz – 63Hz				
	Efficiency (Typical)	115Vac input	79%	84%	85%	87%	88%
		230Vac input	80%	85%	86%	88%	89%
	AC Current (Max.)		< 2.5A				
	Inrush Current (Typical)		20A@115Vac 40A@230Vac Cold Start				
	Leakage Current		Input – output: < 0.25mA Input – PG: < 0.75mA				
PROTECTION	Over Load		105% ~ 150% of rated output current, constant power				
	Over Voltage		105% ~ 150% of rated output voltage, constant voltage				
	Short Circuit		Long-term mode, auto recovery				
ENVIRONMENT	Operating amb. Temp. & Hum.		-25°C ~ 70°C; 20% ~ 90%RH No Condensing (refer to the derating curve)				
	Storage Temp. & Hum.		-40°C ~ 85°C; 10% ~ 95%RH No Condensing				
SAFETY & EMC (NOTE 3)	Safety Standards		UL60950-1 2nd Ed; IEC 60950-1:2005 (2nd Ed); EN60950-1: 2006				
	Withstand Voltage		Primary – Secondary: 3.0KVac; ≤10mA Primary – PG: 1.5KVac; ≤10mA Secondary – PG: 0.5KVDC; ≤10mA				
	Isolation Resistance		≥100M ohms				
	EMC Emission		Compliance to EN55022, EN55024 Class B				
	Harmonic Current		Compliance to EN61000-3-2, -3				
	EMC Immunity		Compliance to EN61000-4-2,3,4,5,6,8,11; EN55024, EN61000-6-2 heavy industry level				
OTHERS	MTBF (MIL-HDBK-217F)		More than 200,000Hrs (25°C, Full load)				
	Dimension (L*W*H)		129 x 98 x 38 mm				
	Packing		30PCS/CTN, 14.2KGS, 0.044CBM				
	Cooling Method		Cooling by free air convection				
NOTE	 All parameters NOT specially mentioned are measured at rated input, rated load and 25°C of ambient temperature Measured at 20MHz of bandwidth by using a 12" twisted pair-wire terminated with a 0.1 uF & 10uF parallel capacitor The SPS is considered a component which will be installed into final equipment. The equipment must be re-confirmed that it still meets EMC directive HDP Power offers accessories for Din-35 rail bar. Please contact sales for details. 						



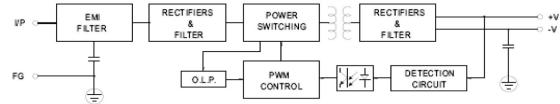
Mechanical Specification

Unit: mm (Tolerance is ±1mm)





Block Diagram



Derating Curve

